
#### Beginner Book Two



Written and illustrated by

Miz Katz N. Ratz

# A Progressive Phonics<sup>™</sup>book

Copyright (c) 2004–2012 by Miz Katz N. Ratz, patent pending

#### **Quick Start Guide**



Read the book WITH your child. You read the "regular" text, and he/she reads the big, red words, sort of like reading the different parts in a play.

Help your child sound out the words as needed.





Read the book several times. This helps develop the eye muscles and left-to-right reading patterns that are necessary for reading.

Don't rush it. Bodybuilders don't train in a day – neither does a child.





If your child is having difficulty, he/she may need more practice with the alphabet. Get some fun books about the alphabet, and read them many times. Then come back to Progressive Phonics.

And most important of all, HAVE FUN!



3

## Words taught in this book:

Ed, bed, fed, red

yes

Rex, Tex, vex

bet, get, jet, let, met, pet, wet, yet

leg

Ben, hen, Ken, men, pen, ten


# The above list includes the following Dolch\*\* words:

get, let, red, ten, yes


Ed bed fed red 4

<sup>\*\*</sup> Dolch words: This is a list of 220 words that comprise 50%—80% of all written texts in English. These words were identified by Edward William Dolch, PhD., in 1948; the theory is that children who can read these words rapidly and without conscious effort will be well on their way to becoming good readers. The "Dolch List" is the backbone of many English reading programs, including Progressive Phonics.

### Red Sheep




My cousin, Ed, has a big, red bed and big, red sheep inside his head. Every night, when he goes to sleep,



Ed likes to count his big, red sheep. Then one night, the sheep were gone. They were outside on the big red lawn.




"Hey!" said Ed, his face all red, "You sheep should shuffle back in my head." But the red sheep laughed, "Go back to



bed. We'll only come home when we are fed.

Big, red sheep may not be real, but big red sheep need a big, red meal."


# My Red Cat, "Blue"



Yes, it is funny. Yes, it is true. Yes, I have a red cat. And yes, I call her "Blue." Yes, my cat has red fur,

# yes

#### (This picture has 5 differences.)




and a red dot on her nose, but my big, red Cat has blue eyes, and she likes to wear blue clothes. Yes, she



yes, she paints them blue. Call her "Red" if you want to, but she won't answer you.

#### Rex And Tex

Rex Tex vex



I know two dogs called

Rex and Tex. Rex

and Tex are mean. Never


**VEX** (that means to annoy)

Rex or Tex, or they

will make you scream.

### Let My Pet

bet get jet let met pet wet yet



One day I thought I would


let my pet try to drive the

car. So I gave him the keys,


and I let him drive away,

but then he drove too far.

#### (This picture has 5 differences.)




My Pet said he was out of gas when he called me on the phone, so I had to get a taxi to get my Pet back home.




Then my Pet saw a silver jet, and he said, "Let me fly." Silly me, I let him. I really don't know why. Well, my Pet

# Purple Pet




flew the jet for an hour or two, but the jet was low on fuel. So now I only let my pet fly me home from school.

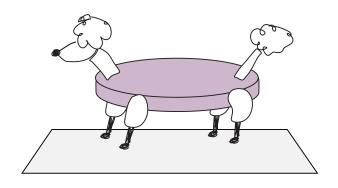


I took my Pet to see the Vet, and he gave my Pet a pill. I asked my Pet, "Are you better Yet?" She said, "Not Yet, I am ill."

(This picture has 5 differences.)



So the Vet gave my pet a bigger pill and a lollipop to lick. I asked my pet, "Are you better Yet?" She said, "Not Yet, I am sick."



So the Vet gave my pet a giant pill, but it stuck inside her tummy. And now my pet is a purple pill—don't laugh; it isn't funny.

leg

#### One Leg At A Time



My dog doesn't like to

get wet, so a bath

takes a long, long time. He

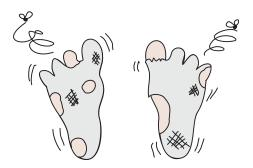
will only get wet one

leg at a time. Why, oh, why

does he have to have nine?

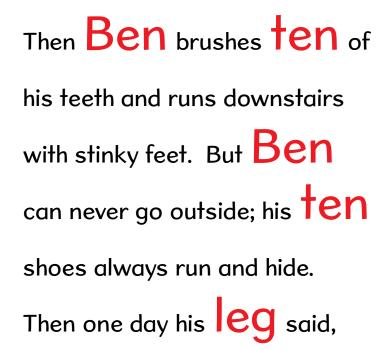
### The Stinky Socks

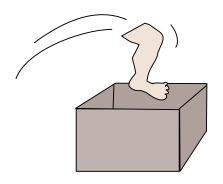
Ben hen Ken men pen ten



Ben has ten of
everything. Ten trains,
ten clocks, and ten
pairs of stinky socks. Every
morning at ten o'clock,
Ben puts on a stinky sock.







"No! Your stinky socks have got to go!" Ben did not listen to his leg, and then that night, when he went to bed, his leg ran off and hid in a box, where it would not



have to smell those socks.

"Oh, no!" said Ben, "My

leg is lost! I really must
go wash my socks." Ben


threw his socks into a sink

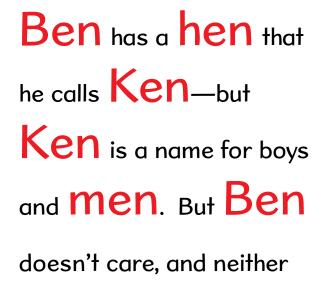
with special soap to kill the




stink. Ten times, Ben washed those socks, and then he washed ten trains and clocks. His leg came back, and all was well because there was no more smell.


#### A Pen For A Hen








does the hen, so he calls her Ken again and again. One day, Ben says to his hen, "This pen is for men,



but a pen for men
Can be used by a hen if
her name is Ken." So the
clever little hen takes the
pen from Ben and

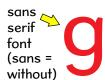


writes these words again and again: "Ken the Hen is as big as ten men, so Ken can keep the pen, pen, pen."

#### Part Two

#### **NOTE TO TEACHERS/PARENTS:**

In Part Two, we teach the two "types" of fonts for the letter "a":





We are teaching this because many children's books use a "serif" style of font. (Serifs are short lines and "curls" that are attached to a letter's basic shape. Serifs help make printed letters easier to read.)

If you read a variety of books with your child/students, it's a good idea to introduce serif fonts sooner than later.

If your child/student is very young, or if he/she struggles with this information, you may want to skip this section and come back to the subject when your child has more experience with reading.

#### How we write the letter "g":



The basic shape is a ball with a stick.



First we draw the ball, and then we draw the stick, which has a little "curl" on the bottom.

Everyone's handwriting is a little different, but we can see that each letter "g" has a ball and a curly stick:



## A "g" with a loop:

When some people write the letter "g," they change the "curl" at the bottom into a little "loop" —



And many books use a special "book-style" letter "g" with a loop at the bottom:

It has a tiny little "stick" that sticks out sideways.


The lower leg is a loop.

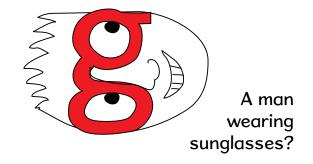


#### A funny looking letter...

What do you think the "book-style" letter "g" looks like?







#### If I Get Wet



If I get wet,
I will be so mad.

If I get wet, it
will be very bad.


(This picture has 5 differences.)



I am a cat, and
I have cat teeth.

If I get wet, I
will bite your feet.

### My Birthday



For my birthday, I will


get a bike. I will also

get a cake and a dog

called Spike. And Spike

will get a collar, and

(This picture has 5 differences.)



Spike will get a

leash—wait! Why will

Spike get anything?

On my birthday, I

am the king!

43

#### I Met A Man




I met a man

down by the sea. I

met a man, and a man met me.

(This picture has 5 differences.)



But the man that I
met was a little bit
wet, so the man that
I met was a fish, I bet.

45 46

#### **Suggested activities:**

#### Younger children:

Flash cards and memory games using alphabet letters and simple words.

Finger painting, especially to make shapes (circles, squares, lines, triangles) and to make different alphabet letters.

Tracing, connect-the-dots, mazes, etc.

Beginner-style handwriting exercises (writing readiness).

#### Older children:

All the above plus:

More handwriting (writing actual words, not just tracing letters).

Photocopy a page from a book (such as Dr. Seuss's Green Eggs and Ham) and have the child find and circle words with a "book-style" letter "g."

# The End

Next:
Progressive Phonics
Book 3: Short Vowel "i"

ProgressivePhonics.com

Copyright (c) 2004—2012 by Miz Katz N. Ratz Produced by Progressive Phonics LLC