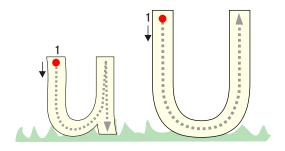
(Name)



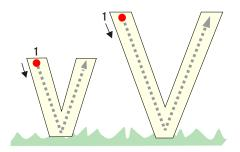






**Lesson 2** Worksheet Page 1 of 2

Trace the dotted letters.







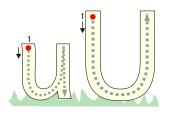


#### **Lesson 2** Worksheet Page 2 of 2


Trace the dotted letters. Then copy the words on the next line.



(Name)





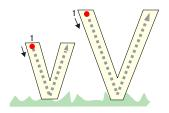




Una is a girl's name.









<u>Victoria Valentia a var</u>

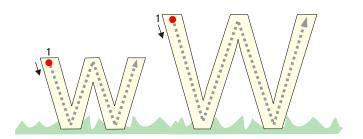


Trace the dotted letters. (N

(Name)

**Lesson 4** Worksheet Page 1 of 2

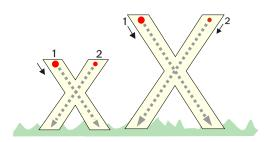
Trace the dotted letters.

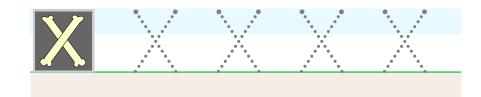
















#### **Lesson 4** Worksheet Page 2 of 2

Trace the dotted letters. Then copy the words on the next line.

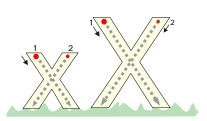






















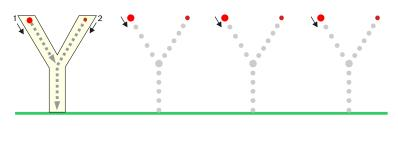


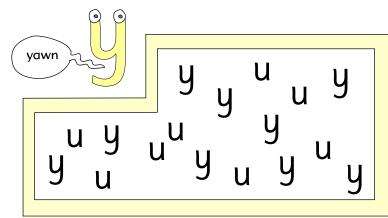


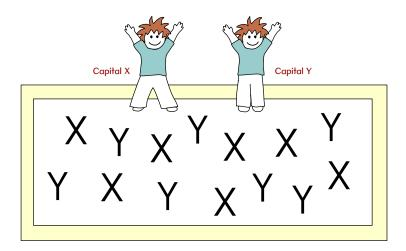


#### **Lesson 5** Worksheet Page 1 of 2

Trace the dotted letters. Then circle the Little y's and the Capital Y's in the boxes.

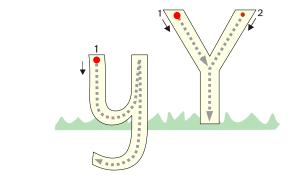






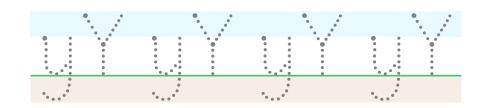
**Lesson 5** Worksheet Page 2 of 2

Trace the dotted letters.










#### **Lesson 6** Worksheet Page 1 of 3

(1) Trace the dotted letters. (2) Circle the Z letters in the box.

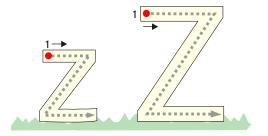
(3) Spot the different zipper in the row and the different snake in the row.





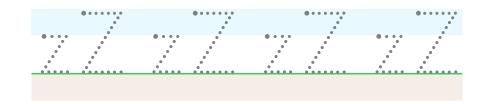
#### **Lesson 6** Worksheet Page 2 of 3

Trace the dotted letters.









#### **Lesson 6** Worksheet Page 3 of 3

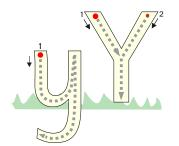
Trace the dotted letters. Then copy the words on the next line.

(Name)











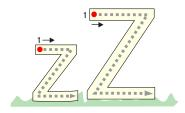














vac can xip a xip



#### **Lesson 7** Worksheet Page 1 of 2

Write the right letters for each name, and then trace the remaining letters in the name.

# UVWXYZ




























#### **Lesson 7** Worksheet Page 2 of 2


Trace the dotted letters.


(Name)

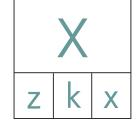
## uU vV wW xX yY zZ








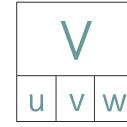


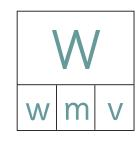


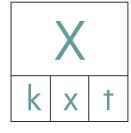


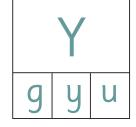






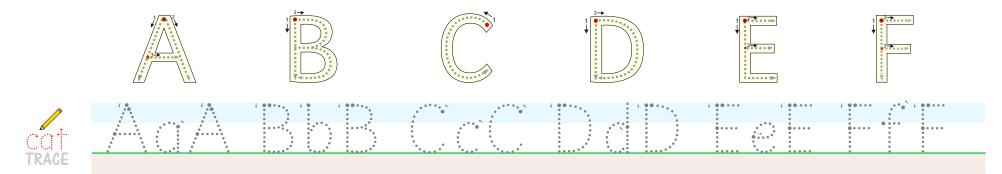




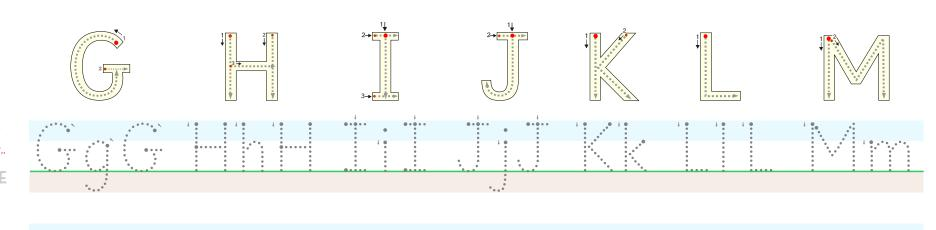


## **Lesson 8** Worksheet Page 1 of 1

Trace the dotted letters. Then copy the words on the next line.









## **Lesson 9** Worksheet Page 1 of 1

Trace the dotted letters. Then copy the words on the next line.

