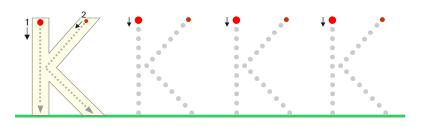
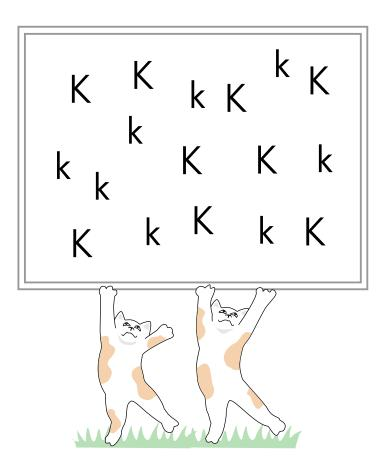
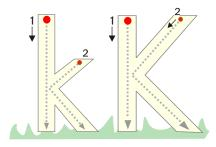
### Lesson 2 Worksheet Page 1

Trace the dotted letters. Then circle the Capital K letters in the box.

Lesson 1 did not have any worksheets







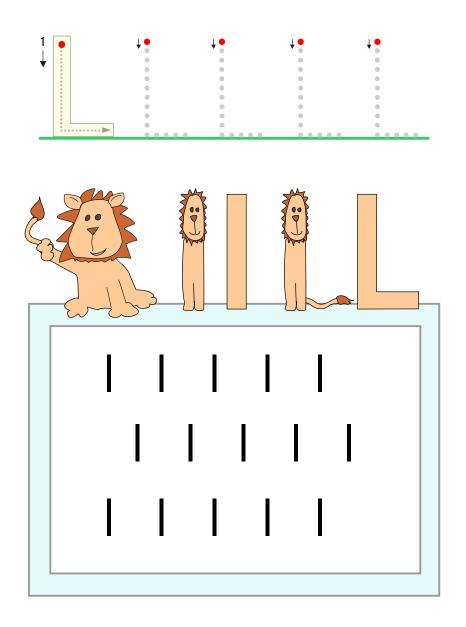






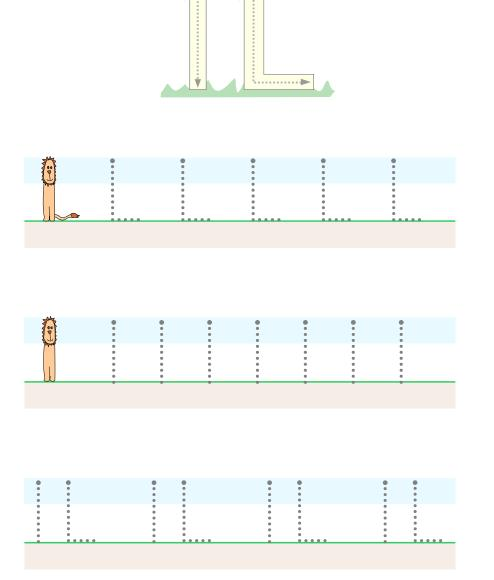
## Lesson 3 Worksheet Page 1

Trace the dotted letters. Then turn the Little L's into Capital L's by adding a "lion's tail" to them.



### Lesson 3 Worksheet Page 2

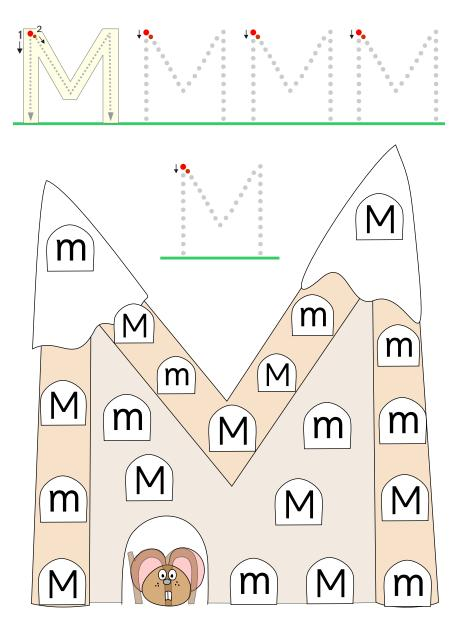
Trace the dotted letters.



#### Lesson 4 Worksheet Page 1

The mountains are full of mouse-holes! Trace the dotted letters, and then color the mouse-holes that have a Capital M in them.

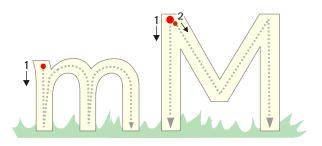




#### Lesson 4 Worksheet Page 2

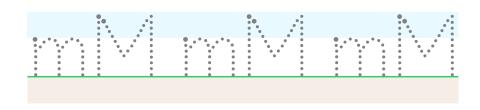
Trace the dotted letters.

(Name)





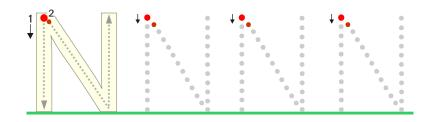





Copyright © 2016 by Miz Katz N. Ratz

# Lesson 5 Worksheet Page 1

Trace the dotted letters. Then draw a circle around all the noodles that are a Capital N or a little 'n.'



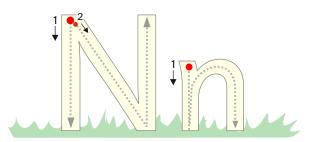


#### Copyright © 2016 by Miz Katz N. Ratz

### Lesson 5 Worksheet Page 2

Trace the dotted letters.

(Name)







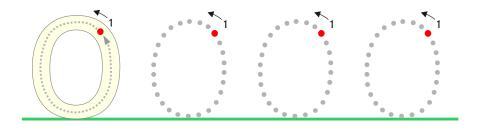



Copyright © 2016 by Miz Katz N. Ratz

Progressive Printing -- Capitals, Book 3


#### Lesson 6 Worksheet Page 1

Egg hunt! Trace the dotted letters. Then color the ten ostrich eggs that have a Capital O on them.

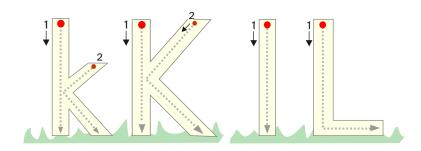





### Lesson 6 Worksheet Page 2

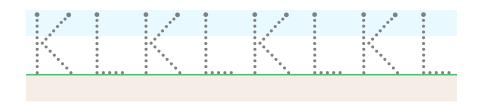


**Lesson 7** (No verbal lesson) – Worksheet Page 1 Trace the dotted letters.





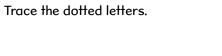


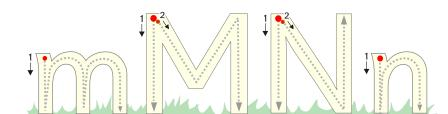


#### Copyright © 2016 by Miz Katz N. Ratz

Progressive Printing -- Capitals, Book 3

## Lesson 7 Worksheet Page 2



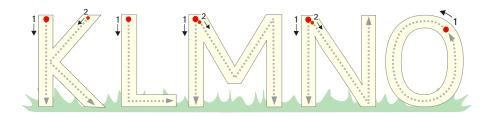






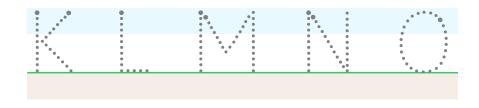


**Lesson 8** (No verbal lesson) – Worksheet Page 1 Trace the dotted letters.










#### the

**Lesson 8** Worksheet Page 2 Circle the little letters that match the capital letters in each box.

(Name)







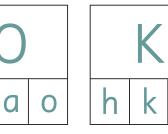
С

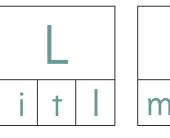
m

r



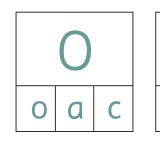










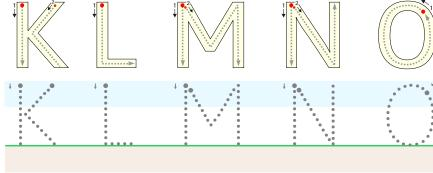




Copyright © 2016 by Miz Katz N. Ratz


**Lesson 9** (No verbal lesson) – Worksheet Page 1 Trace the dotted letters.

●2→ 3→ ▶ . .... . . . . . 2-> 2-..... .... ... **••••** ....



# Lesson 9 Worksheet Page 2

Circle the little letters that match the capital letters in each box.



Copyright © 2016 by Miz Katz N. Ratz