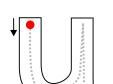
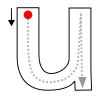
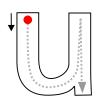
Activity #1
Trace the "u" letters. NOTE: The child is NOT expected to be able to read all of the words.

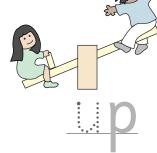
Name:


















Activity #2
Trace the dotted words. Then circle all the 'u' letters in the box (there are 6 'u' letters).

Name:	
itaiiic.	



u	n	n	u
n	u n	n	u
u	n	u	n

Activity #3
Trace the dotted words. Then color each balloon with the word "up" in it.

on		on		up
	up	up		on
up	on			
		up		on
	up		up	
		*		/

Activity #4Trace the dotted words. Then draw a line between each number and the cup with the matching number.

Name:

3 4 5

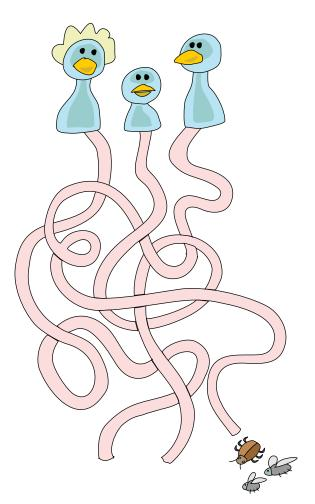
(fold or cut)

6

Activity #5
Trace the dotted words. Then use your pencil to follow the pink paths to see which bird gets the bugs.

Name:_





Beginner Phonics Book 5 Activities © 2016 Progressive Phonics T.M.


Activity	#6
-----------------	----

Name: _____


Trace the dotted words. Then circle the differences in the bottom picture. There are six differences.


•		↓ ●		
•				
•				
•	16	0		16
			0 0	
	• .			0 _
			0 0	
	• • • •			






Color the word "sun" and the picture of the sun. Then write the missing letters in the empty boxes. Name:









Activity #8

Name:

Trace the dotted words. Then circle the five "run" words in the red box, and the five "fun" words in the blue box.





run run sun sun run sun run sun run



fan fun fan fun fan fan fun fun fun

Activity #9Trace the dotted words. Then color the picture of the girl and her shoes.



Activity #10
Trace the dotted words. Then color the "nuts" with the word "nut" inside.

Name:

n	ut	
cut nut	cut	
nut		cut
nut	ut r	nut
	cut	
	CUT	† •


Activity #11
Trace the dotted words. Then circle the differences in the bottom picture. There are six differences.

Name:		
maille.		

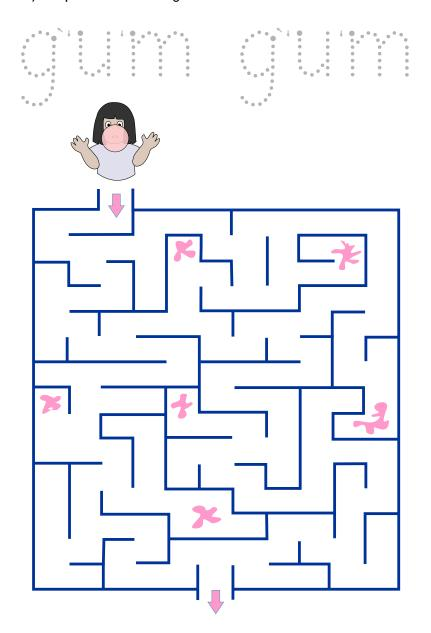
1
1
1

Activity #12
Trace the dotted letters and write the missing letter in each empty box.

Name:	
maille.	



Trace the dotted words. Then help the girl get through the maze without stepping on any old pieces of bubble gum.

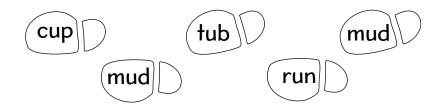


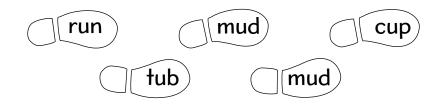
Activity	#14	1
-----------------	-----	---

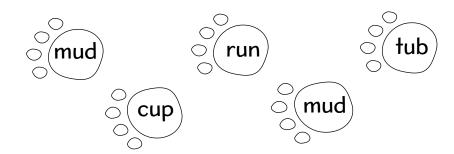
Name:_____

Trace the dotted words. Then color the footprints with the word "mud" in them.









Name:

Activity #15
Trace the dotted words. Then circle the picture that is different in each row.

Activity #1	١b
-------------	----

Name:

Trace the dotted words. Then circle all the "rug" words in the box — there are five "rug" words.

rug	
_	1


Activity #17
Trace the dotted words. Then circle the differences in the bottom picture. There are six differences.

Activity #18
Trace the dotted words. Then help the bee find his friend.

Name:

Name:_

Find and cross out all the "up" and "cup" words in the box. (The first word has already been crossed out for you.)



k m X k m W S n

up up cup cup cup

Activity #20
Trace the dotted words. Then write the words again in the empty boxes — one box for each letter.

Name:

Activity #21
Trace the dotted letters. Then write the missing letter in each empty box.

Name:














Activity #22

Name:

Find and cross out all the "nut," "but" and "cut" words in the box. (The first word has already been found for you.)





a	d	n	u	+	k	W
b	u	t	m	h	S	0
h	r	j	c	u	t	Z
k	n	u	t	p	f	X
С	u	t	W	n	u	t
r	Z	b	u	t	р	r

nut nut nut but but cut cut

X

Traced the dotted words. Then find and cross out the "tub" words in the box. (The first word one has already been found for you.)

m C X


b

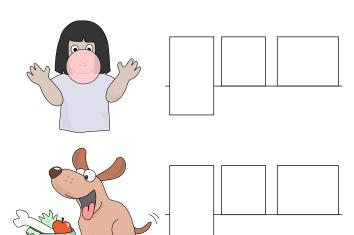
Ζ

Ζ

u

tub tub tub tub Activity #24
Trace the dotted words. The write the right letters in the empty boxes.





Name:

The dog has written a lot of "words," but only five are real words. Circle the five real words and trace the two dotted words.





Activity #26

Name:

These words have been all scrambled up. Re-write the words the RIGHT way in the empty boxes — one letter for each box.

uia		
aj g		





